

## **Filters**

# Index Safety Warning Inside Front Cover F-4 Series Line Filter 1 F-6K Series Line Filter 3 Disclaimers Inside Back Cover









## For Your Safety

It is solely the responsibility of the system designer and user to select products suitable for their specific application requirements and to ensure proper installation, operation, and maintenance of these products. When selecting products, the total system design must be considered to ensure safe, trouble-free performance. Material compatibility, product ratings and application details should be considered in the selection. Improper selection or use of products described herein can cause personal injury or property damage.

Contact your authorized GO Regulator sales and service representative for information about additional sizes and special alloys.

#### **SAFETY WARNING:**

GO Regulator products are designed for installation only by professional suitably qualified licensed system installers experienced in the applications and environments for which the products are intended. These products are intended for integration into a system. Where these products are to be used with flammable or hazardous media, precautions must be taken by the system designer and installer to ensure the safety of persons and property. Flammable or hazardous media pose risks associated with fire or explosion, as well as burning, poisoning or other injury or death to persons and/or destruction of property. The system designer and installer must provide for the capture and control of such substances from any vents in the product(s). The system installer must not permit any leakage or uncontrolled escape of hazardous or flammable substances. The system operator must be trained to follow appropriate precautions and must inspect and maintain the system and its components including the product(s) and at regular intervals in accordance with timescales recommended by the supplier to prevent unacceptable wear or failure.

# GO REGULATOR, INC.

## F-4 Series In-line Filter



This filter is designed to be used as a standard in-line filter or it may easily be threaded into a pressure regulator or valve body for inlet protection. If desired, we will install this filter for you into any of our standard pressure control products prior to shipment.

For your special requirements, this filter can be custom manufactured from almost any machinable alloy. Let us know your requirement.

## **Features & Specifications**

- Compact size
- Economical design
- Easily changed filter elements
- Stainless steel body (316 series) with PTFE seals
- Nominal micron (µ) ratings of filtration available: 10µ sintered 316 stainless steel 20µ sintered 316 stainless steel 50µ sintered 316 stainless steel 70µ sintered 316 stainless steel 100µ 316 stainless steel mesh 200µ 316 stainless steel mesh 300µ 316 stainless steel mesh
- Pressures up to 6,000 psig (41.37 MPa)



## F-4 Series In-line Filter

To Order, contact your local Distributor Link below: www.goreg.com/distributor/index.htm Verify that your chosen part number is valid using the GO Wizards at www.goreg.com/products/matrix/index.htm

#### **How to Order**

Part No. 102120-10

Standard filter with 10 micron nominal filtration

If other than the standard 10 micron (μ) filtration is desired, specify by the use of a dash number. For example: **102120-20** for 20 micron sintered 316 stainless steel filtration or **102120-200** for 200 micron stainless steel mesh filtration.

F4 <u>102120</u> – <u>10</u>

FILTER STYLE -

102120

Stainless steel, 1/4" FNPT inlet, 1/4" MNPT outlet

- FILTER RATING

10 10µ sintered 316 stainless steel

20 20µ sintered 316 stainless steel

**50** 50μ sintered 316 stainless steel

**70** 70μ sintered 316 stainless steel

100 100µ 316 stainless steel mesh

200 200µ 316 stainless steel mesh

300 300µ 316 stainless steel mesh

**WARNING:** If regulators are used in flammable or toxic applications, national and/or local regulations may require the use of a captured vent.

It is the responsibility of the customer to determine if a captured vent is applicable.

NOTE: Contact the factory for any additional requirements.

# Maximum Temperature & Operating Inlet Pressures

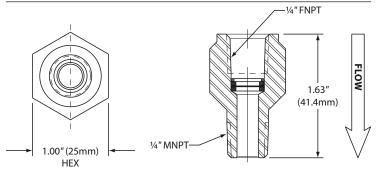
 Maximum Temperature
 @
 Operating Inlet Pressure

 450° F (232° C)
 @
 6,000 psig (41.37 MPa)

**Repair Kit Information** 

Part Number	Description
100089	Screen filter kit (specify porosity)
G100089-10	10μ nominal filtration
G100089-20	20μ nominal filtration
G100089-50	50μ nominal filtration
G100089-70	70μ nominal filtration
G100089-100	100µ nominal filtration
G100089-150	150μ nominal filtration
G100089-200	200µ nominal filtration
G100089-300	300u nominal filtration

## **Outline Dimensions**



# GO REGULATOR, INC.

# F-6K In-line or Bypass Filter



The F-6K in-line or bypass filter has been designed with bar stock construction to provide reliable and economical filtration of streams having pressures up to 6,000 psig (41.37 MPa) at 70° F (20° C).

Materials of construction (standard) are 316 stainless steel and PTFE for maximum service capability at economical prices. If a greater level of corrosion protection is required, this unit can be made (option) from MONEL® or HASTELLOY® C-276. The sintered 316 stainless steel filter element, with filtration ranges between 2 and 55 microns (µ), can be easily changed without removing the filter from the line. Standard connections are 1/4" FNPT. The optional bypass port is standard as 1/8" FNPT.

## **Features & Specifications**


- Nominal ratings of filtration available:
  - 2-5u sintered
  - 5-9µ sintered
  - 10-15µ sintered
  - 20-30µ sintered

  - 40-55µ sintered
  - 100µ 316 stainless steel mesh
- 150µ 316 stainless steel mesh
- Available with optional bypass



### **How to Order**

107518



FILTER STYLE & MATERIAL -

101700 In-line, stainless steel, 1/4" FNPT connections

101830 1/8" NPT bypass, stainless steel, 1/4" FNPT connections

101850 1/4" FNPT bypass, stainless steel, 1/4" FNPT connections

In-line, MONEL®, 1/4" FNPT connections\* 102980

1/8" FNPT, bypass, MONEL®, 1/4" FNPT connections\* 102981 102982 1/4" FNPT bypass, MONEL®, 1/4" FNPT connections\*

107476 In-line, stainless steel, 1/4" MNPT outlet, 1/4" FNPT inlet 107519 1/8" bypass, stainless steel, 1/4" MNPT outlet, 1/4" FNPT inlet 1/4" bypass, stainless steel, 1/4" MNPT outlet, 1/4" FNPT inlet

\* MONEL® not available with mesh elements.

NOTE: Contact the factory for any additional requirements.

## **OPTIONS (NOT REQUIRED)**

- EB33 (oxygen cleaning)
- EB5 cleaning
- Helium leak test
- Pressure test certificate
- Certificate of Conformity
- **CMTR**

#### **VOLUME**

- 1 Standard
- 2 Low volume

#### O-RING MATERIAL

- I PTFE
- D Viton®

#### FILTER RATING

- 1 2–5μ sintered
- 2  $5-9\mu$  sintered
- 3 10-15µ sintered 4 20-30µ sintered
- **5** 40–55μ sintered
- 6 100µ 316 stainless steel mesh
- 7 150µ 316 stainless steel mesh

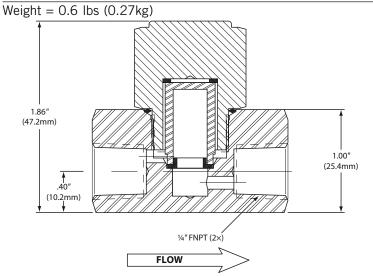
## **Maximum Temperature & Operating Inlet Pressures**

Seal Material	Maximum Temperature	@	Operating Inlet Pressure
Viton®	70° F (20° C)	@	6,000 psig (41.37 MPa)
	175 ° F (80° C)	@	3,600 psig (24.82 MPa)
PTFE	70° F (20° C)	@	6,000 psig (41.37 MPa)
	150° F (66° C)	@	3.600 psig (24.82 MPa)

**WARNING**: If regulators are used in flammable or toxic applications, national and/or local regulations may require the use of a

> It is the responsibility of the customer to determine if a captured vent is applicable.

## **Outline Dimensions**



## **Repair Kit Information**

Stainless Steel	
Part Number	Description
101705	In-line 2–5μ range
101706	In-line 5–9μ range
101707	In-line 10-15µ range
101708	In-line 20–30µ range
101709	In-line 40–50µ range
101855	In-line 100µ mesh element
101833	Bypass 2–5μ range
101832	Bypass 5-9μ range
101834	Bypass 10-15μ range
101835	Bypass 20–30μ range
101836	Bypass 40–55μ range

MONEL® is a registered trademark of Special Metals Corporation. HASTELLOY® C-276 is a registered trademark of Haynes International, Inc. Viton® is a registered trademark of DuPont Dow Elastomers

#### **MONEL®**

Part Number	Description	
103861	In-line 2–5μ range	
103862	In-line 5–9μ range	
103863	In-line 10-15µ range	
103864	In-line 20–30µ range	
103865	In-line 40–50µ range	
103866	Bypass 2-5µ range	
103867	Bypass 5-9µ range	
103868	Bypass 10-15µ range	
103869	Bypass 20–30μ range	
103870	Bypass 40-55u range	



## **The Small Bore Instrumentation Specialists**



We specialize in small bore instrumentation products up to 2" that deliver benchmark performance quality & safety; provide the broadest array of superior alloy offerings in the market; decades of proven success in a wide range of industries; a roster of "who's who" customers & projects globally; original "Best Solution" engineering & designs; and are focused on continuous improvement in all aspects of our business.

## **Proudly Distributed By:**



CRANE INSTRUMENTATION & SAMPLING Inc. 405 Centura Ct. Spartanburg, SC 29305, USA

Tel: 1-864-574-7966 PO Box 4866, Spartanburg, SC 29305-4866 USA Crane Co., and its subsidiaries cannot accept responsibility for possible errors in catalogues, brochures, other printed materials, and website information. Crane Co. reserves the right to alter its products without notice, including products already on order provided that such alteration can be made without changes being necessary in specifications already agreed. All trademarks in this material are the property of the Crane Co. or its subsidiaries. The Crane and Crane brands logotype (CENTER LINE®, COMPAC-NOZ®, CRANE®, DEPA® & ELRO®, DOPAK®, DUO-CHEK®, FLOWSEAL®, GYROLOK®, GO REGULATOR®, HOKE®, JENKINS®, KROMBACH®, NOZ-CHEK®, PACIFIC VALVES®, RESISTOFLEX®, REVO®, SAUNDERS®, STOCKHAM®, TEXAS SAMPLING®, TRIANGLE®, UNI-CHEK®, VALVES®, WTA®, and XOMOX®) are registered trademarks of Crane Co. All rights reserved.